Supplementary material to article by L. Turner-Stokes et al. "Rasch analysis of the uk functional assessment measure (UK FIM+FAM) in a sample of patients with traumatic brain injury from the UK national clinical database"

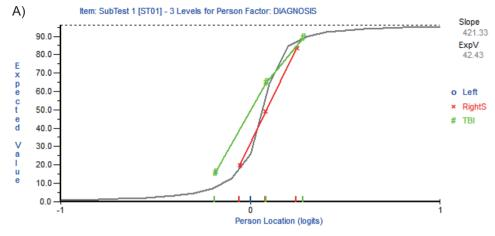


Figure S2A. DIF plot for Motor super-item for TBI and right stroke samples.

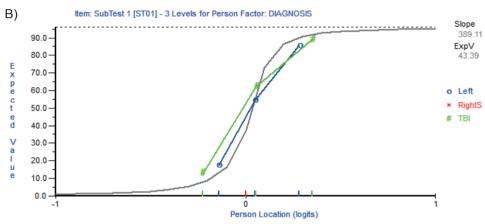


Figure S2B. DIF plot for Motor super-item for TBI and left stroke samples.

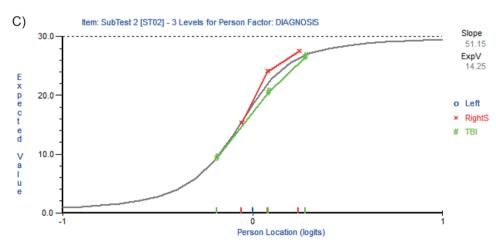


Figure S2C. DIF plot for Communication super-item for TBI and right stroke samples.

Supplementary material to article by L. Turner-Stokes et al. "Rasch analysis of the uk functional assessment measure (UK FIM+FAM) in a sample of patients with traumatic brain injury from the UK national clinical database"

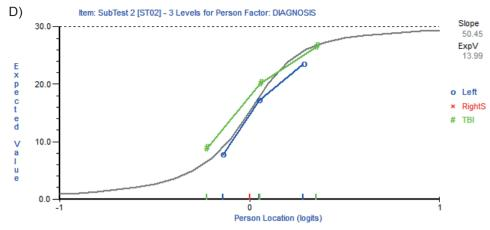


Figure S2D. DIF plot for Communication super-item for TBI and left stroke samples.

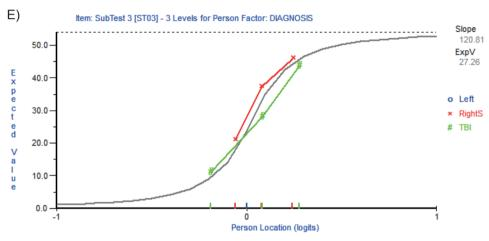


Figure S2E. DIF plot for Psychosocial super-item for TBI and right stroke samples.

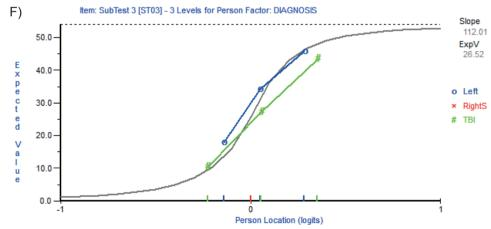


Figure S2F. DIF plot for Psychosocial super-item for TBI and left stroke samples.